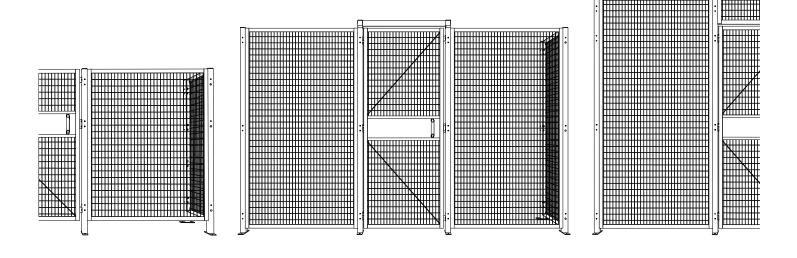
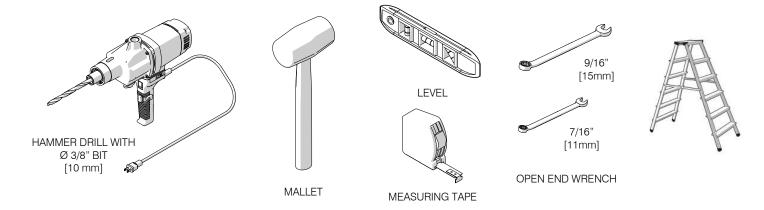


# SAF-T-FENCE®

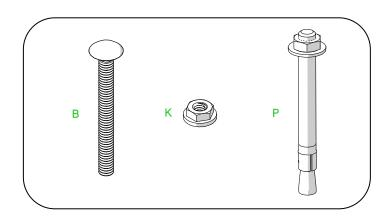
### Panel & Post Installation Instruction



#### **TOOLS REQUIRED:**



## HARDWARE PROVIDED:



#### HARDWARE LIST

- (B) 1/4"-20 x 2-1/2" SQUARE NECK CARRIAGE BOLT
- (K) 1/4"-20 FLANGE NUT
- (P) 3/8" x 3-3/4" WEDGE ANCHOR

